## **Covid-19 Education Recovery Group - Infographic**

As at 17th January 2021:

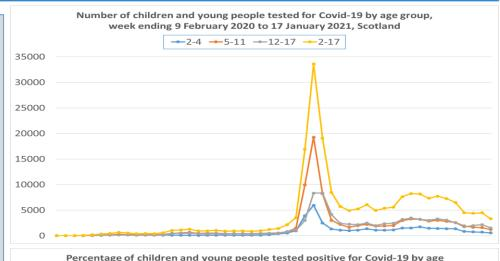
 There have been 12,942 children and young people aged 2-17 years in Scotland who have tested positive for COVID-19 since the start of the outbreak.

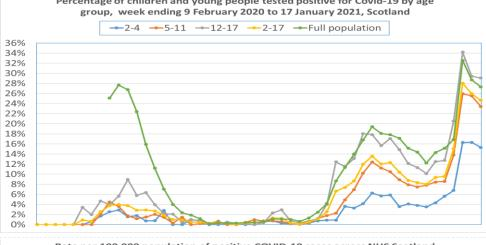
In the week ending 17th January 2021:

- There were 819 children and young people aged 2-17 years in Scotland who tested positive for COVID-19, among the 3,324 children and young people who were tested.
- The identified COVID-19 positive cases reflected a rate of 51.1 cases per 100,000 2-4 year olds, 68.6 cases per 100,000 5-11 year olds, 93.2 per 100,000 12-13 year olds, 125.3 per 100,000 14-15 year olds and 180.9 cases per 100,000 16-17 year olds. The rate of cases per 100,000 of the general population was 230.0.

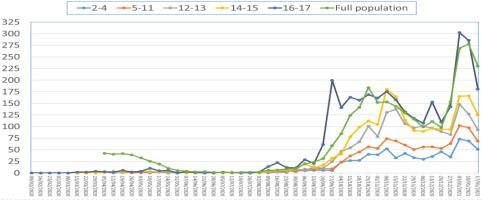
On 26<sup>th</sup> January:

- The overall percentage of pupils in attendance in local authority schools was 7.4% (10.5% in Primary schools, 3.1% in Secondary schools and 18.4% in Special schools).
- 28,555 staff were physically in school, of which, 12,897 were teaching staff and 15,658 were other school-based staff.

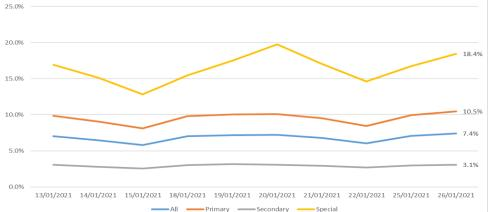




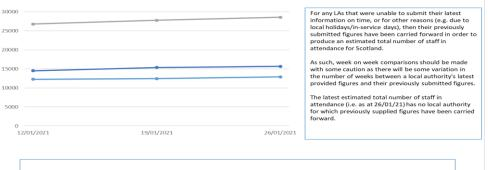
Rate per 100,000 population of positive COVID-19 cases across NHS Scotland, by age group, week ending 9 February 2020 to 17 January 2021, Scotland



Percentage of pupils in attendance at school, January 2021



Estimated number of staff in attendance in local authority schools, Scotland

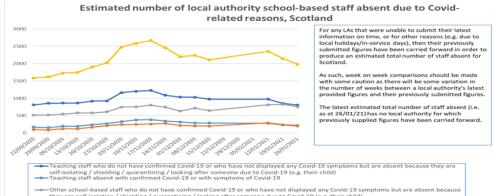


---- Total number of other school-based staff physically in school today ----- Total number of teaching staff physically in school today

----Total number of staff physically in school today

## **Covid-19 Education Recovery Group - Infographic**

- 1,981 staff were absent due to Covid-19 related reasons, of which, 1,008 were teaching staff and 973 were other schoolbased staff.
- 20,719 children were attending a childcare setting and 508 had a Covid-19 related absence. Note that not all open settings completed the survey and that these figures are an underestimate of the actual number of open settings and children attending.
- 647 (3.8%) childcare staff were absent due to Covid-19 related reasons [based on a 50% response rate].



they are self-isolating / shielding / quarantining / looking after someone due to Covid-19 (e.g. their child) — Other school-based staff who are absent with confirmed Covid-19 or with symptoms of Covid-19 — All staff absent because they are either self isolating, etc. or have confirmed /symptoms of Covid-19

Number of children attending and absent on 26 January by type of childcare provider

